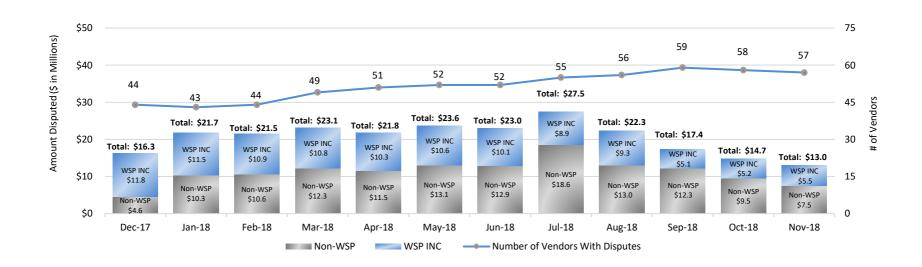
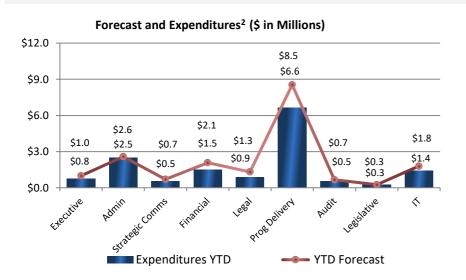
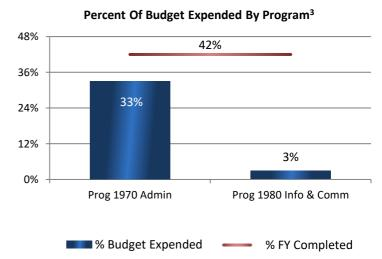
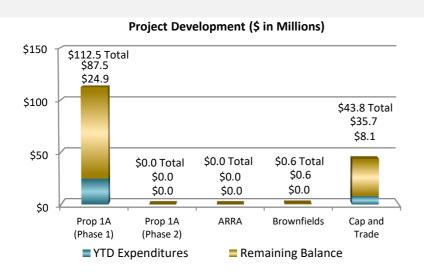
Data as of November 30, 2018

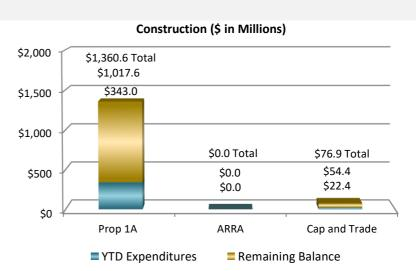






³ Programs 1975 and 1985 are included in Program 1970 totals.





¹ Source: January 2019 Administrative Budget and Expenditures Report.

² Monthly forecast represents a straight-lined pro-rated portion of the annual budget.

 $^{^{\}rm 5}$ Source: January 2019 Capital Outlay and Budget Expenditures Report.

⁶ Displays YTD Expenditures and Remaining Balance of budget for FY2018-19.

⁷ Values may not add up due to rounding.

⁸ ARRA expenditures were completed in prior fiscal years and no additional expenditures are anticipated.