Board Meeting: August 2018

Data Date: 6/30/18

Finance and Audit Committee Performance Metrics

Construction Package 4 Contract No. HSR 14-32

Authority Safety Incident Rate Contractor Safety Incident Rate Safety **Design & Construction Support Cost** · Contingency Cost Schedule Performance Index (SPI) Schedule Percent of Non-Conformance Reports (NCRs) Resolved Quality Disadvantaged/Small/Disabled Veteran/Micro **Business Enterprises** All National Targeted Workers **Economic** · Disadvantaged Workers **Benefits**

PERFORMANCE METRICS

The following performance metrics for Construction Package 4, a design-build project, are intended to give the Authority's Board of Directors and other key stakeholders a high level overview of the performance of this project.

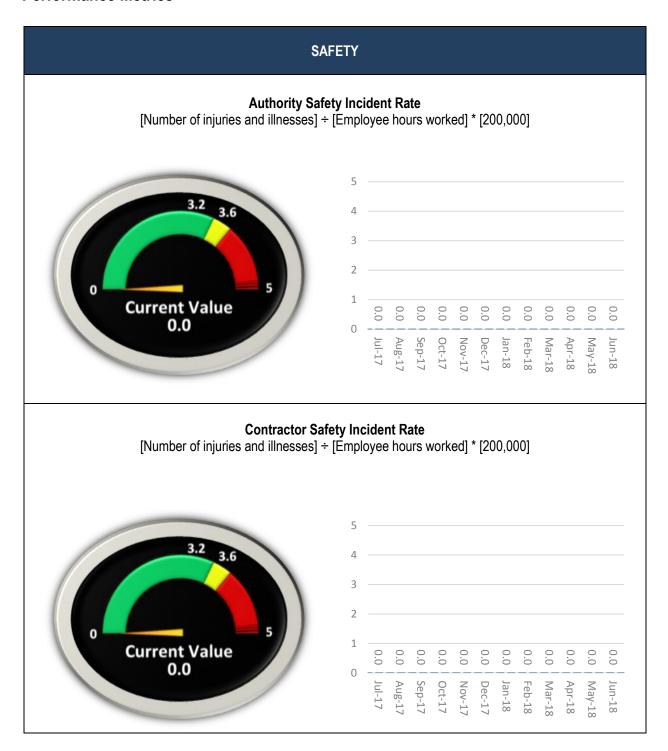
Safety is a top priority and listed first, followed by key metrics for cost, schedule, and quality, as all are fundamental metrics for the management of the project. In addition, and in support of the business aspects of the project, three key metrics are included for economic benefits. The Authority's management team, both on the project site and at the headquarters in Sacramento, will also review other aspects of the project's performance. The Authority will track and monitor the trends of these performance metrics to proactively manage the project.



Board Meeting: August 2018 **Data Date:** 6/30/2018

Contract: HSR 14-32

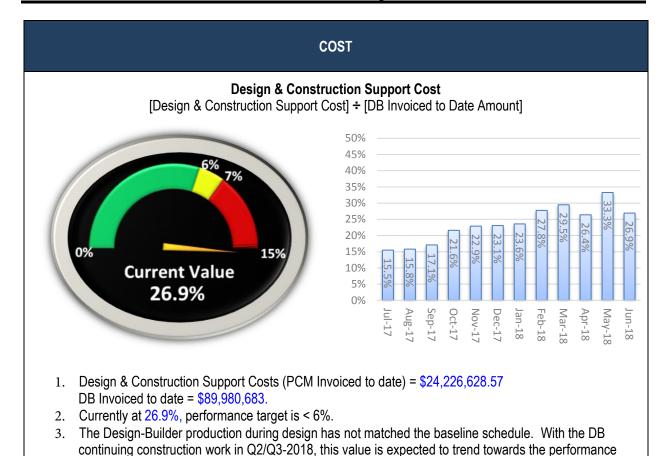
Performance Metrics

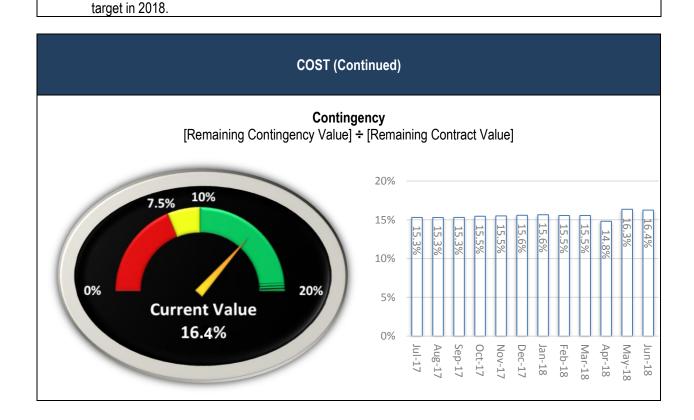


Data Date: 6/30/18 Page 1 of 8

Board Meeting: August 2018 **Data Date:** 6/30/2018

Contract: HSR 14-32

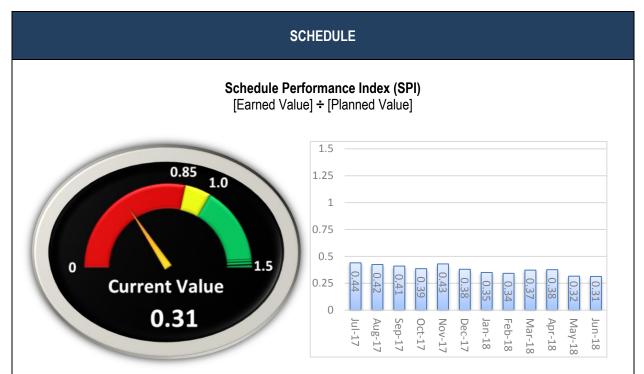




Data Date: 6/30/18 Page 2 of 8

Board Meeting: August 2018
Data Date: 6/30/2018

Contract: HSR 14-32

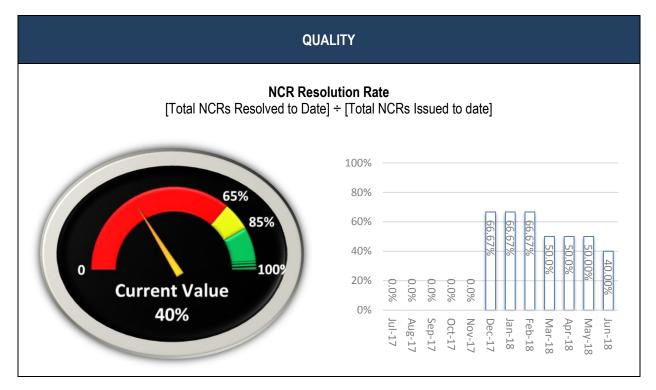


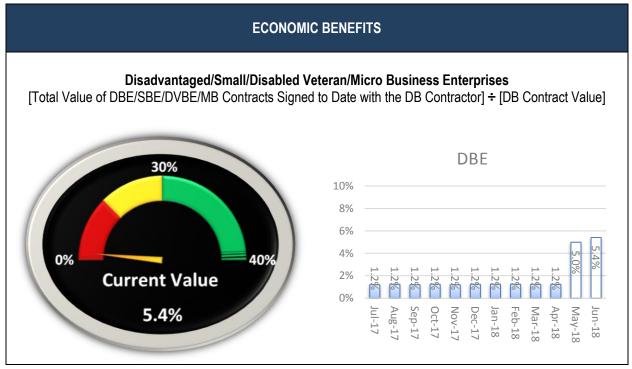
- 1. Earned Value = \$94,490,095 (Estimate); Planned Value = \$301,602,448.
- 2. Currently at 0.31, performance target is >1.
- 3. SPI should trend towards 1.0 as Design-Builder continues submitting major design submittals (90% and RFC) and has resumed utility relocation and construction work in June 2018, once the CDFW stop notice was resolved.

The SPI figure is based on an earned value estimate through June 2018. Note the Monthly Status Highlight Report will reflect actual contractor's payment application figure as of April 2018, and not the above shown estimate.

Data Date: 6/30/18 Page 3 of 8

Board Meeting: August 2018
Data Date: 6/30/2018
Contract: HSR 14-32

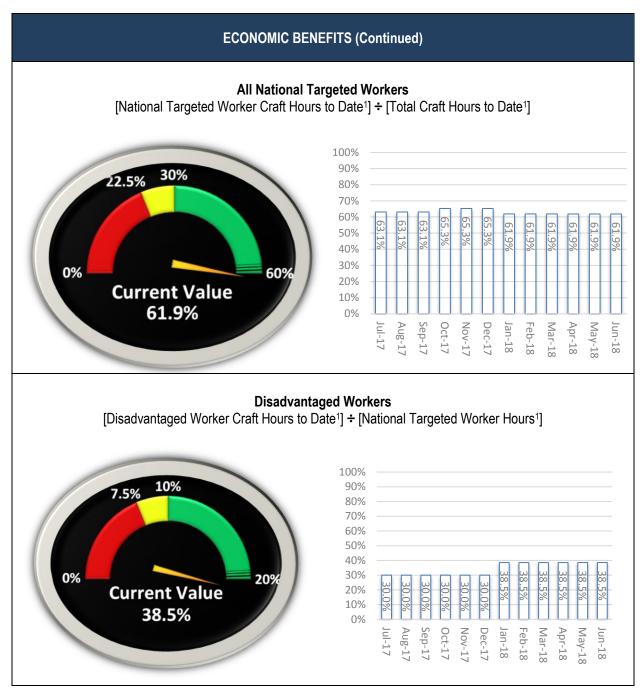




Data Date: 6/30/18 Page 4 of 8

Board Meeting: August 2018
Data Date: 6/30/2018

Construction Package 4 Contract: HSR 14-32



¹Estimated value

Data Date: 6/30/18 Page 5 of 8

Board DataMeeting: August 201806/30/2018

Contract: HSR 14-32

Performance Metrics – Explanatory Details

Category	Description
General	Data Period
Description	Performance Metrics represent the period ending 6/30/2018
Safety	Authority Safety Incident Rate: [Number of injuries and illnesses x 200,000] ÷ [Employee hours worked] *
Description	 The goal is to contain the incidence rate at ≤ 3.2. Benchmark: The average incidence rate per the 2012 U.S. Bureau of Labor Statistics, U.S. Department of Labor for heavy and civil engineering construction is 3.2. Authority (CP 4 Authority and Consultant on-site staff) has zero incidents of recordable injury or illness to date. The Consultant staff has 8801.96 hours worked this month. The incidence rate represents the number of nonfatal occupational injuries and illnesses per 100 full-time workers and is calculated as: (N x 200,000) ÷ EH, where N = number of injuries and illnesses EH = total hours worked by all employees during the calendar year 200,000 = base for 100 equivalent full-time workers (working 40 hours per week, 50 weeks per year).
Safety	Contractor Safety Incident Rate: [Number of injuries and illnesses x 200,000] ÷ [Employee hours
outery	worked]
Description	 The goal is to contain the incidence rate at ≤ 3.2. Benchmark: The average incidence rate per the 2012 U.S. Bureau of Labor Statistics, U.S. Department of Labor for heavy and civil engineering construction is 3.2. Design-Build Contractor (DB) has zero (0) incidents of recordable injury or illness to date. Design-Build Contractor (DB) has zero construction hours worked to date. The incidence rate represents the number of nonfatal occupational injuries and illnesses per 100 full-time workers and is calculated as: (N x 200,000) ÷ EH, where N = number of injuries and illnesses EH = total hours worked by all employees during the calendar year 200,000 = base for 100 equivalent full-time workers (working 40 hours per week, 50 weeks per year). (N = 0)
Cost	Design & Construction Support Cost: [Design & Construction Support Cost] ÷ [DB Invoiced to Date Amount]
Description	 The goal is to keep the support cost at ≤ 6%. Benchmark: Transit Cooperative Research Program (TCRP) Report 138 is an industry resource for understanding soft costs and was sponsored by the FTA. Construction Administration & Management should be in the range of 5% to 6% of construction costs. The Design & Construction Support Cost encompasses the Project & Construction Management Team (PCM) invoiced to date amount = \$24,226,629. The DB Invoiced to Date Amount = \$89,980,683.

Data Date: 6/30/18 Page 6 of 8



Board Meeting: August 2018

Date:

Data

6/30/2018

Contract: HSR 14-32 Cost **Contingency:** [Remaining Contingency Value] ÷ [Remaining Contract Value] Description The goal is to contain the contingency in the range of 10-20%. Benchmark: As per guidelines by Federal Transit Authority cost for contingency should be in the range of 10% to 20% of construction cost during the 15% - 30% Preliminary Design Report. (Note: The contingency percentage will be adjusted per FTA guidelines as design and construction move forward.) The Remaining Contingency = [Current Allocated Contingency Amount] – [Executed Change Orders Affecting Contingency] = \$58,169,426. The Remaining Contract Value = [Revised DB Contract Amount] – [Authority Approved Invoices to Date] = \$354,566,893. Schedule Performance Index (SPI): Earned Value (EV) ÷ Planned Value (PV) **Schedule** Description The goal is to achieve SPI \geq 1, which is same as \geq 100% when expressed in percent. Benchmark: As per guidelines by PMI (Project Management Institute, World Wide) the SPI should be ≥ 1 or 100%. At a value of 100% the Project is forecasted to complete on-time. EV = Amount invoiced by CRB (For the purpose of this June 2018 report, an estimated value will be used as payment applications for April and June 2018 are pending. PV= Planned Value Planned Value as derived from the Current Baseline Schedule is \$301,602,448. SPI is 0.31. CRB has submitted payment applications for April 2018 (pending approval) but has not submitted Payment Applications for May and June 2018 so an estimated "earned value" has been established for these two months. See note in SPI box. Non-Conformance Report Resolution (NCR) Rate: [Total Non-Conformance Reports Resolved to Quality Date] ÷ [Total Non-Conformance Reports Issued to Date] Measures the effective resolution of NCRs based on percentage of NCR corrective actions Description approved. The goal is to identify and approve resolution of the NCR as soon as practical. The target rate is to stay above 85% closed. This metric is a measure of the resolution rate of non-conforming work issues identified on the project, based on the KPI Standard organization's Heavy and Civil Engineering Construction definition. The target rate identified is preliminary and is derived from the professional judgment of multiple construction professionals and NCR data to date. This metric will be measured and trended for refinement throughout the life of the CP 4 project and across multiple High Speed

Data Date: 6/30/18 Page 7 of 8

Rail construction packages to develop a performance standard for the High Speed Rail.

Total Non-Conformance Reports Issued to Date: 5
Total Non-Conformance Reports Resolved to Date: 2



Board Meeting: August 2018 Data Date: 6/30/2018 Contract: HSR 14-32

	Disadvantaged/Small/Disabled Veteran/Micro Business Enterprises: [Total Value of
	DBE/SBE/DVBE/MB Contracts Signed to Date with the DB] ÷ [DB Contract Value]
Description	 The current goal is to achieve ≥30% Benchmark: As the project design is refined, the DB executes DBE/SBE/DVBE/MB subcontracts for specific portions of work. The Design Builder is providing monthly progress reports for DBE/SBE/DVBE/MB utilization. This report also provides data on the commitments that have been made to date with DBE/SBE/DVBE/MB firms. The Project and Construction Management Team set goals of 30% over the course of the project. DB is continuing its process of executing subcontracts with DBE/SBE/DVBE/MB firms. CRB has been actively maintaining a vendor database of interested small businesses wishing to perform work on Construction Package 4; reviewing Statements of Qualifications and SB/MB/DBE/DVBE certifications for eligibility. Given that the project is in the design phase, it is too early to measure significant DBE progress.
	All National Targeted Workers: [National Targeted Worker Craft Hours to Date] ÷ [Total Craft
	Hours to Date]
Description	 The goal is ≥ 30% as identified in the contract. Benchmark: The Community Benefits Agreement requires a minimum of 30% of all hours of Project Work shall be performed by National Targeted Workers. The data is officially reported quarterly and estimated monthly by the DB. DB has 13,165.21 National Targeted Worker craft hours to date per CRB's 2018 1st Quarter update. DB has 21,282.38 total craft hours to date per CRB's 2018 1st Quarter update.
	Disadvantaged Workers: [Disadvantaged Worker Craft Hours to Date] ÷ [National Targeted
	Worker Hours to Date]
Description	 The goal is ≥ 10% as identified in the contract. Benchmark: The Community Benefits Agreement requires a minimum of 10% of all National Targeted Worker hours shall be performed by Disadvantaged Workers. The data is officially reported quarterly and estimated monthly by the DB. DB has 5,075.02 Disadvantaged Worker craft hours to date per CRB's 2018 1st Quarter update. DB has 21,282.38 total craft hours to date per CRB's 2018 1st Quarter update.

Data Date: 6/30/18 Page 8 of 8