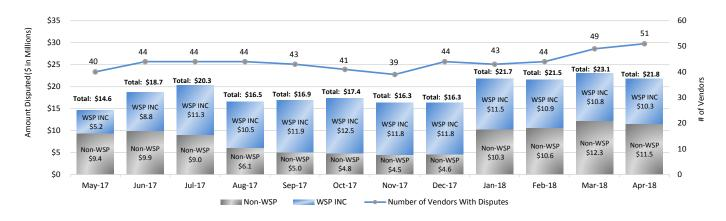
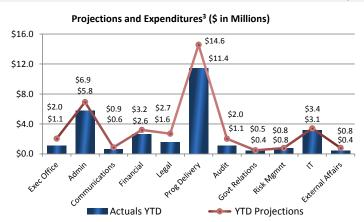
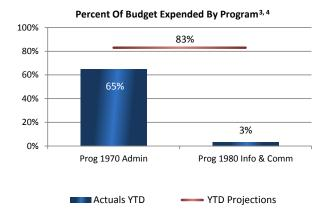
Data as of April 30, 2018

## **Accounts Payable Disputes Summary**

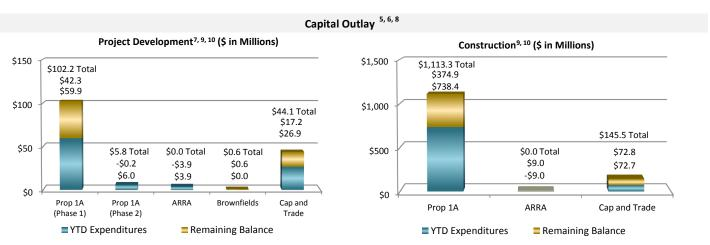


## State Operations<sup>2</sup>





<sup>&</sup>lt;sup>4</sup> Programs 1975 and 1985 are included in Program 1970 totals.



<sup>&</sup>lt;sup>5</sup> Capital Outlay Budget Summary Report

<sup>&</sup>lt;sup>2</sup> Summary of Monthly Budget and Expenditures Report

<sup>&</sup>lt;sup>3</sup> Monthly projections represent a straight-lined pro-rated portion of the annual budget.

 $<sup>^{\</sup>rm 6}$  Displays actual expenditures and remaining balance of budget for FY2017-18.

<sup>&</sup>lt;sup>7</sup> In Aug-17, the US Environmental Protection Agency (EPA) awarded the Authority and coalition partners LOSSAN and Metro a \$600K Assessment Grant under the EPA Brownfields program. The grant funds community outreach, environmental site assessments, and clean-up plans for Brownfields sites adjacent to LA Union Station and is included in the FY2017-18 budget. The Brownfields EPA grant appropriation is included in the ARRA Project Development appropriation.

<sup>&</sup>lt;sup>8</sup> Values may not add up due to rounding.

<sup>&</sup>lt;sup>9</sup> Prop 1A expenditures exceed budget due to prior fiscal year costs.

<sup>&</sup>lt;sup>10</sup> ARRA funded expenditures were not budgeted for FY2017-18, however, Project Development and Construction expenditures include reallocations and credits/refunds: \$3.9M in reallocations between Project Development and Construction; and \$5.1M in credits/refunds received to date.