Data through November 30, 2021

Prop 1A Bond Fund (6043)

Prop 1A Fund Transaction Breakout for November	Notes	Amount
Cash Balance as of 11/01/21	2	\$ 100,490,012
Prior Month Adjustment		\$ =
Bond Cash Expensed		\$ (27,990,829)
Bond Cash In		\$ -
SMIF Interest Income Cash Expensed		\$ (7,588)
SMIF Interest Income Cash In		\$ -
Change in PTA Loan Cash		\$ -
Change in Public Employees' Retirement System Reserve		\$ 733,070
Prop 1A Cash Balance as of 11/30/21		\$ 73,224,665

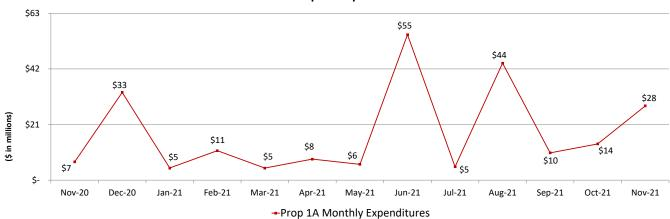
Fiscal Year	Notes	Bond Sales		
FY2013-14 and Prior		\$	400,285,000	
FY2014-15		\$	44,605,000	
FY2015-16		\$	56,495,000	
FY2016-17		\$	1,323,070,000	
FY2017-18		\$	800,000,000	
FY2018-19		\$	600,000,000	
FY2019-20		\$	390,000,000	
FY2020-21		\$	200,505,000	
Interest Earnings	3	\$	43,630,000	
Total Prop 1A Funding	1, 4	\$	3,858,590,000	

Prop 1A Remaining Balance



-Prop 1A Remaining Balance

Prop 1A Expenditures



<u>Footnotes</u>

- ${\bf 1} \ \ {\bf Prop\ 1A\ bond\ sales\ are\ conducted\ twice\ a\ year\ by\ the\ State\ Treasurer's\ Office\ (STO)\ in\ the\ spring\ and\ fall.}$
- 2 Beginning balance includes a \$450K Advance to Office Revolving Fund (ORF). Advance to ORF represents cash available for disbursement to facilitate efficient reimbursement of invoices. Upon replenishment of the full ORF balance, \$450K becomes accessible to Prop 1A Bond Fund appropriations for use.
- 3 The Authority received notification from the Department of Finance and State Treasurer's Office that accumulated interest earnings associated with Prop 1A commercial paper and bond proceeds are now available to use for the project. Interest earnings are calculated quarterly (Jul, Oct, Jan, Apr) and the Authority currently has \$43.6M worth of cash from interest earnings. This additional cash will be applied to the Authority's existing \$9B Prop 1A authorization and will not increase the \$9B cap.
- 4 The Authority has an additional \$12.2M available through commercial paper which was authorized in Fall 2019, Spring 2020, and Fall 2020; however, the proceeds will not be reflected in this report until the Authority submits a request for funds to STO and issuance is completed.



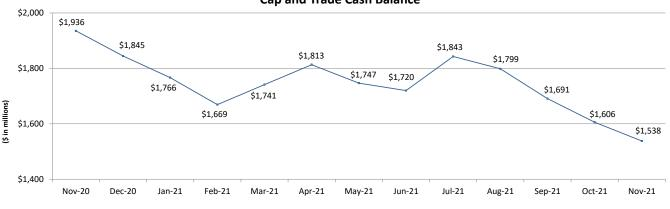
Data through November 30, 2021

Cap and Trade Fund (3228)

Cap and Trade Transaction Breakout for November	Notes	Amount
Cash Balance as of 11/01/21	2	\$ 1,605,737,665
Prior Month Adjustment		\$ -
Cash Expensed		\$ (67,754,955)
Cash In		\$ -
Interest Income		\$ -
Executive Order/Spending Authority		\$ -
Current Month Budget/Adjustment		\$ -
GHGRF Cash Balance as of 11/30/21		\$ 1,537,982,710

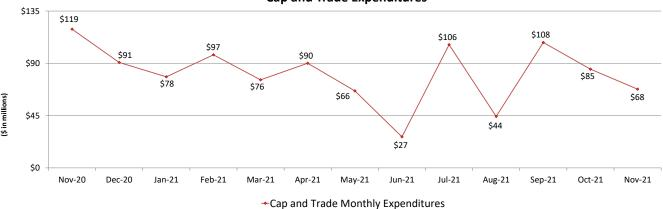
Fiscal Year	Notes	Proceeds
2014-15 Budget Act Appropriation		\$ 250,000,000
2014-15 Budget Act Approp. Reversion	4	\$ (12,056,000)
Budget Act of 2014		\$ 400,000,000
Subtotal		\$ 637,944,000
FY2015-16		\$ 459,278,000
FY2016-17		\$ 220,882,000
FY2017-18		\$ 707,555,000
FY2018-19		\$ 786,666,000
FY2019-20		\$ 488,581,000
FY2020-21		\$ 419,012,000
Current Fiscal Year	3, 5	\$ 229,046,000
Subtotal		\$ 3,311,020,000
Total Cap and Trade Funding	1, 5	\$ 3,948,964,000

Cap and Trade Cash Balance



Cap and Trade Expenditures

-Cap and Trade Monthly Expenditures



<u>Footnotes</u>

- 1 Cap and Trade auctions occur quarterly (Aug, Nov, Feb, May) and are subject to administrative adjustments by the Department of Finance (e.g. foreign exchange rate and state operation adjustments). Total Cap and Trade Funding includes Budget Act Appropriations, auction proceeds, and state operations spending authority.
- 2 Beginning balance includes a \$10M Advance to ORF. The ORF represents cash available for disbursement to facilitate efficient reimbursement of invoices. Upon replenishment of the full ORF balance, \$10M becomes accessible to Cap and Trade Fund appropriations for use.
- 3 FY2021-22 Cap and Trade funding includes the following executive order amounts: May-21, \$228.9M; and Jul-21, \$103K (State Ops).
- 4 Appropriation reversions totaling \$12.1M occurred through June 30, 2020. The Authority is working with the Department of Finance to get these funds transferred to its Cap and Trade Continuous Appropriation.
- 5 The Aug-21 and Nov-21 Cap and Trade auction proceeds are estimated at \$251.7M and \$323M, respectively. The Authority's final share of proceeds is subject to administrative adjustments (e.g. fire fee, manufacturing tax exemption offsets, and foreign exchange). This report will be updated once the journal entries have been completed by State Controller's Office.



Data through November 30, 2021

Rail Property Management Fund (9331)

Rail Property Fund Transaction Breakout for November	Notes	Amount
Cash Balance as of 11/01/21		\$ 11,276,261
Prior Month Adjustment		\$ -
Cash Expensed	2	\$ (25,922)
Cash In		\$ 177,409
Current Month Budget/Adjustment		\$ -
RPMF Cash Balance as of 11/30/21	1	\$ 11,427,748

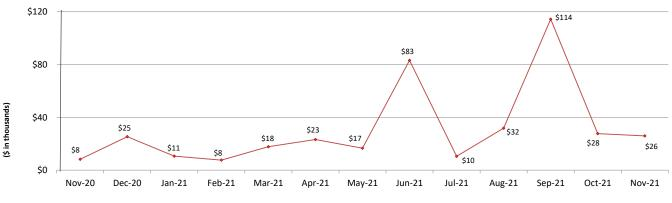
Fiscal Year	Notes	Revenue		
FY2015-16		\$	1,039,701	
FY2016-17		\$	1,836,659	
FY2017-18		\$	2,581,492	
FY2018-19		\$	2,442,118	
FY2019-20		\$	2,102,905	
FY2020-21		\$	1,904,921	
Current Fiscal Year		\$	871,378	
Cumulative RPMF Revenue	1	\$	12,779,174	

Rail Property Fund Cash Balance



-Rail Property Fund Remaining Balance

Rail Property Fund Expenditures



→Rail Property Fund Monthly Expenditures

<u>Footnotes</u>

- 1 This fund receives revenues from leases/rents collected on property acquired that is not yet delivered to the design-builders for construction. Historically, the Authority has had an annual appropriation of \$750K to be used for the development, improvement, and maintenance of the high-speed rail system and associated properties. On September 23, 2021, Senate Bill 170 (Chapter 240, Statutes of 2021) amended the Budget Act of 2021 to increase the Authority's appropriation to be \$4M. The State Controller's Office recorded the amended authority on October 8, 2021.
- 2 Fluctuations in monthly expenditures are primarily due to timing of invoice submission by vendors and a Pro-Rata cost, which is a state administrative assessment determined by the Department of Finance, that is charged three times a year.