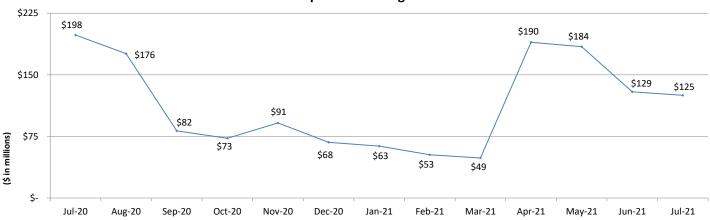
Data through July 31, 2021

# Prop 1A Bond Fund (6043)

Prop 1A Fund Transaction Breakout for July	Notes	Amount
Cash Balance as of 07/01/21	2	\$ 129,363,385
Prior Month Adjustment		\$ -
Cash Expensed		\$ (5,059,311)
Cash In		\$ -
Change in PTA Loan Cash		\$ -
Change in Public Employees' Retirement System Reserve		\$ 740,227
Prop 1A Cash Balance as of 07/31/21		\$ 125,044,301

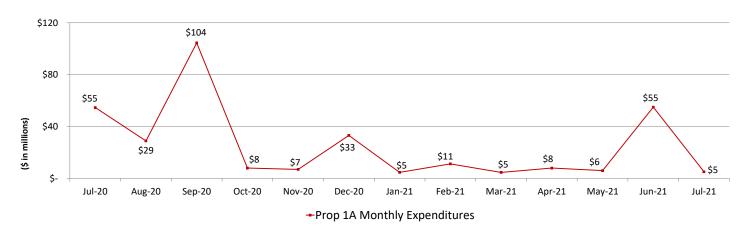
Fiscal Year	Notes	Bond Sales		
FY2013-14 and Prior		\$	400,285,000	
FY2014-15		\$	44,605,000	
FY2015-16		\$	56,495,000	
FY2016-17		\$	1,323,070,000	
FY2017-18		\$	800,000,000	
FY2018-19		\$	600,000,000	
FY2019-20		\$	390,000,000	
FY2020-21		\$	200,505,000	
Current Fiscal Year		\$	-	
Total Prop 1A Funding	1, 3	\$	3,814,960,000	

# **Prop 1A Remaining Balance**



#### -Prop 1A Remaining Balance

## **Prop 1A Expenditures**



#### <u>Footnot</u>

- 1 Prop 1A bond sales are conducted twice a year by the State Treasurer's Office (STO) in the spring and fall.
- 2 Beginning balance includes a \$450K Advance to Office Revolving Fund (ORF). Advance to ORF represents cash available for disbursement to facilitate efficient reimbursement of invoices. Upon replenishment of the full ORF balance, \$450K becomes accessible to Prop 1A Bond Fund appropriations for use.
- 3 The Authority has an additional \$328.3M available through commercial paper which was authorized in Fall 2019, Spring 2020, and Fall 2020; however, the proceeds will not be reflected in this report until the Authority submits a request for funds to STO and issuance is completed.

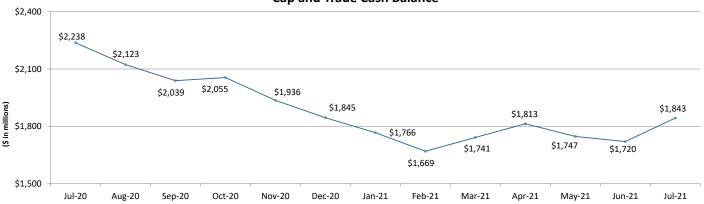
Data through July 31, 2021

## Cap and Trade Fund (3228)

Cap and Trade Transaction Breakout for July	Notes	Amount
Cash Balance as of 07/01/21	2	\$ 1,719,970,119
Prior Month Adjustment		\$ =
Cash Expensed		\$ (106,046,653)
Cash In	3	\$ 229,046,000
Interest Income		\$ -
Executive Order/Spending Authority		\$ -
Current Month Budget/Adjustment		\$ -
GHGRF Cash Balance as of 07/31/21		\$ 1,842,969,466

Fiscal Year	Notes	Proceeds
2014-15 Budget Act Appropriation	110100	\$ 250,000,000
2014-15 Budget Act Approp. Reversion	4	\$ (12,056,000)
Budget Act of 2014		\$ 400,000,000
Subtotal		\$ 637,944,000
FY2015-16		\$ 459,278,000
FY2016-17		\$ 220,882,000
FY2017-18		\$ 707,555,000
FY2018-19		\$ 786,666,000
FY2019-20		\$ 488,581,000
FY2020-21		\$ 419,012,000
Current Fiscal Year	3	\$ 229,046,000
Subtotal		\$ 3,311,020,000
Total Cap and Trade Funding	1	\$ 3,948,964,000

## **Cap and Trade Cash Balance**



#### -Cap and Trade Monthly Expenditures

# **Cap and Trade Expenditures**



◆Cap and Trade Monthly Expenditures

#### # <u>Footnotes</u>

- 1 Cap and Trade auctions occur quarterly (Aug, Nov, Feb, May) and are subject to administrative adjustments by the Department of Finance (e.g. foreign exchange rate and state operation adjustments). Total Cap and Trade Funding includes Budget Act Appropriations, auction proceeds, and state operations spending authority.
- 2 Beginning balance includes a \$10M Advance to ORF. The ORF represents cash available for disbursement to facilitate efficient reimbursement of invoices. Upon replenishment of the full ORF balance, \$10M becomes accessible to Cap and Trade Fund appropriations for use.
- 3 FY2021-22 Cap and Trade funding includes the following executive order amounts: May-21, \$228.9M; and Jul-21, \$103K (State Ops).
- 4 Appropriation reversions totaling \$12.1M occurred through June 30, 2020. The Authority is working with the Department of Finance to get these funds transferred to its Cap and Trade Continuous Appropriation.



Data through July 31, 2021

# Rail Property Management Fund (9331)

Rail Property Fund Transaction Breakout for July	Notes	Amount
Cash Balance as of 07/01/21		\$ 10,766,651
Prior Month Adjustment		\$ -
Cash Expensed	2	\$ (10,499)
Cash In		\$ 8,107
Current Month Budget/Adjustment		\$ -
RPMF Cash Balance as of 07/31/21	1	\$ 10,764,259

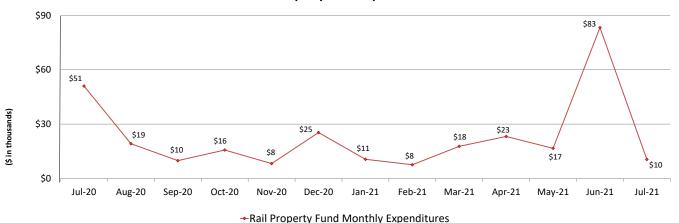
Fiscal Year	Notes	Revenue
FY2015-16		\$ 1,039,701
FY2016-17		\$ 1,836,659
FY2017-18		\$ 2,581,492
FY2018-19		\$ 2,442,118
FY2019-20		\$ 2,102,905
FY2020-21		\$ 1,904,921
Current Fiscal Year		\$ 8,107
Cumulative RPMF Revenue	1	\$ 11,915,903

## **Rail Property Fund Cash Balance**



#### -Rail Property Fund Remaining Balance

## **Rail Property Fund Expenditures**



#### # <u>Footnotes</u>

- 1 This fund receives revenues from leases/rents collected on property acquired that is not yet delivered to the design-builders for construction. \$750K is annually appropriated through the Budget Act and is used for the development, improvement, and maintenance of the high-speed rail system.
- 2 Fluctuations in monthly expenditures are primarily due to timing of invoice submission by vendors and a Pro-Rata cost, which is a state administrative assessment determined by the Department of Finance, that is charged three times a year.